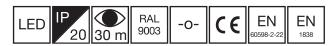
ESC 10

EXIT LIGHT WITH A LIGHT PLATE AND WITH A VIEWING DISTANCE OF 30 M, FOR WALL MOUNTING





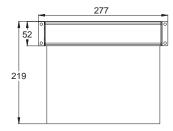


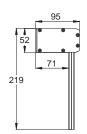
TW844 is a stylish light plate LED exit light with aluminium profile body, for wall mounting.

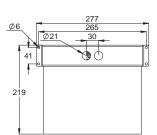
The luminaire can be used 1 sided as well as 2 sided. Long lasting leds are used as the luminaire's light source.

The pictogram of the luminaire is screen printed on the inside surface of the light plate.

DIMENSIONS







CENTRALLY SUPPLIED LUMINAIRES

24 V CENTRALLY SUPPLIED EXIT LIGHTS

Product code	Nominal supply voltage	Max input power	Operation mode	Temperature range	Electrical installation	Weight (kg)
TW84441W	24 V 50/60 Hz AC,DC	2 VA / 2,5 W	CBS	-30 +50°C	2 x 2,5 mm ²	1,2

230 V CENTRALLY SUPPLIED EXIT LIGHTS

Product code	Nominal supply voltage	Max input power	Operation mode	Temperature range	Electrical installation	Weight (kg)
TW84451W	220-240 V, 50/60 Hz AC,DC	8,2 VA / 3,9 W	CBS	-30 +50°C	3 x 2,5 mm ²	1,2

ADDRESSABLE 230 V CENTRALLY SUPPLIED EXIT LIGHTS



Product code	Nominal supply voltage	Max input power	Operation mode	Temperature range	Electrical installation	Weight (kg)
TW84451WK	220-240 V, 50/60 Hz AC,DC	8,3 VA / 4,6 W	CBS / C + IC	-30 +50°C	3 x 2,5 mm ²	1,2

ESC 10



SEPARATELY ORDERED PICTOGRAMS (30 m)

Product code	Pictogram	Product description
PBV10302E	4 12	Down arrow, 2-sided
PBV10301E	□ →	Left/right arrow, 2-sided
PB026B		White label

| Pictograms in the table are always 2-sided, e.g. $3 \rightarrow 1$ = right/left arrow

ACCESSORIES

Product code Product description		
TW77507B	Shock protecting cover (dimensions: X=320, Y=165, Z=305, A=340)	

SHOCK PROTECTING COVER TW77507B

